


Varitile Romana

Venetian style benefits from 21st. century materials

Varitile Romana is the most unique profile offered in the metal tile industry today. Manufactured from 25 gauge [0.5mm] Zinc-Aluminium steel, Romana boasts unmatched style, strength and beauty. Crown your project today with Varitile's industry leading Romana.



Varitile® weather [p]roof


www.varitile.com

WIND

LIGHTNING

Varitile Romana

Formed from the highest quality steel and protective coatings, Varitile is incredibly strong, lightweight and weather resistant.




SPECIFICATIONS

| Minimum pitch | 2/12 | [10°] |
|-------------------------|-----------------|---------------------------|
| Maximum pitch | vertical | [90°] |
| Size of tile - overall* | 45.47" x 16.34" | [1155 x 415 mm] |
| Size of tile - cover* | 42.91" x 14.57" | [1090 x 370 mm] |
| Gauge of steel** | 25 gauge ZA300 | [0,50 mm ZA300] |
| Linear cover width* | 42.91" | [1090 mm] |
| Tiles per square | 23.01 pc | [2,48 pc/m ²] |
| Weight per square* | 152 pounds | [7,44 kg/m²] |
| Weight per tile* | 6.61 pounds | [3,00 kg] |
| | | |

[•] The measurements and the weight may vary slightly by the finish that is added to the panel. ^{••} Steel thickness according to the EN 10346.

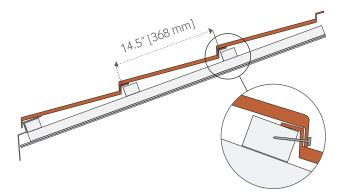
STANDARD COLORS



More colors available. Ask your dealer for information.

INSTALLATION

Romana tiles are overlapped left to right. For maximum visual appeal and performance, stagger at least one pan width.



Panels are placed on nominal 2x2 wood battens spaced 14.5" [368mm].

A downturned front edge (nose) and upturned rear edge (shelf) on each tile creates a strong, weatherproof, overlapping and interlocking assembly. Each tile is secured with three nails in the panel nose, away from water channels.

ACCESSORIES

Varitile offers a broad range of accessories.

- **Ridges, junctions and end caps.** Offered in angled, squared and curved profiles.
- Fascia, sidewall and headwall transition flashings.
- Ventilation systems.
- Installation Equipment: nails, benders, guillotines. It is important to use tools recommended by Varitile.

For a complete and detailed list of accessories and more information regarding the installation of a Varitile roof, contact your dealer.